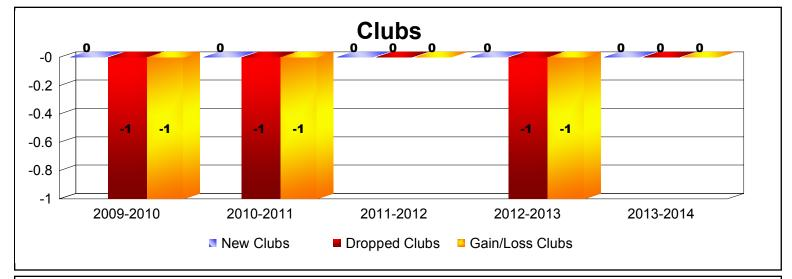
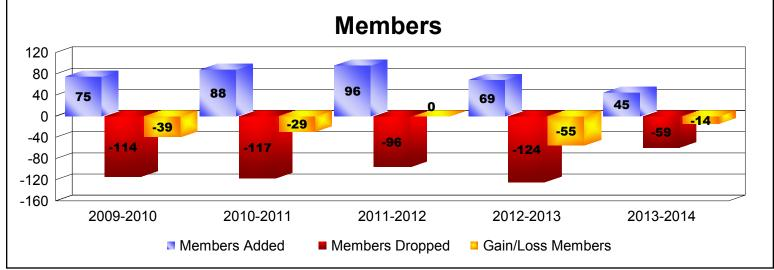
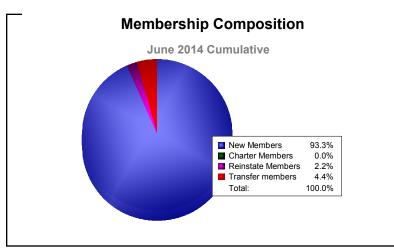
District 43 Y

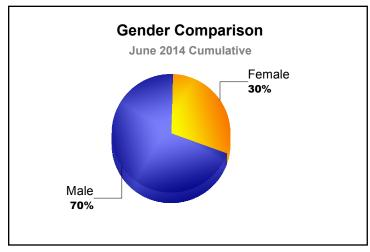
As of June 2014 Cumulative

Year	New Clubs	Dropped Clubs	Gain/ Loss Clubs	New Members	Charter Members	Reinstate Members	Transfer Members	Total Member Added	Total Members Dropped	Gain/ Loss Members
2009-2010	0	-1	-1	65	0	4	6	75	-114	-39
2010-2011	0	-1	-1	64	0	23	1	88	-117	-29
2011-2012	0	0	0	82	0	4	10	96	-96	0
2012-2013	0	-1	-1	57	0	11	1	69	-124	-55
2013-2014	0	0	0	42	0	1	2	45	-59	-14
Average	0	-1	-1	62	0	9	4	75	-102	-27









MBR0065 Page 1 of 1 9/2/2014 12:32:29PM